## ELITE PLUS **ELEVATOR**





5110 Atlantic Ave. Raleigh, NC 27616 1-800-790-1635 | AmeriGlide.com

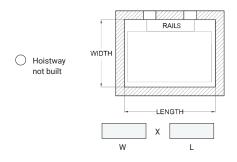
#### 1. GENERAL INFORMATION

## 1.1 Dealer Information 1.3 Project Purchase Order# Contact Name Date (MM/DD/YY) Job Name Phone Location Email Notes Company STANDARD FEATURES Hydraulic 2:1 roped full 2-stop elevator package, 950lbs capacity, variable speed valve, submersed motor, automatic LED cab lighting, automatic emergency cab lowering, full automatic functionality, illuminated stainless steel car operator panel with phone and DPI, illuminated stainless steel call stations with DPI, 4 LED pot lights, solid

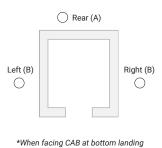
### 2. BASICS

#### 2.1 FINISHED HOISTWAY DIMENSIONS

stainless steel handrail.



#### 2.2 RAIL LOCATION




#### 2.3 LANDINGS

$\circ$	2
$\bigcirc$	3
$\bigcirc$	4

#### HOISTWAY CONSTRUCTION

$\circ$	Wood
$\circ$	Concrete

#### 2.4. CAB DIMENSIONS



#### 2.5 CAB CONFIGURATION

$\bigcirc$	Front Opening
$\circ$	Pass Through (2 Gates)
$\circ$	90 Degrees (2 Gates)

#### 2.6 CAB HEIGHT & OVERHEAD **REQUIREMENTS**

CAB HEIGHT	OVERHEAD REQUIREMENTS	
7' (84")	8' (96")	8'7 (104")
	CAB GATE	CAB AUTO DOORS

#### 2.7 MACHINE ROOM ADJACENT (15ft)

$\circ$	Yes		
$\bigcirc$	No		
		Distance	

## 2.8 CAB FINISHES







(Paint Grade)







Steel

Ontional



# Clear Acrylic

Optional


#### 2.9 GATE FINISHES

0	0	
Polymer White	Stainless Steel	Clear Acrylic
	2-3 speed doors	Standard

# ELITE PLUS **ELEVATOR**

#### **IMPORTANT**

**OVERHEAD:** Minimum overhead requirement in residential builds is 96 in. Some door models require 104 in. **PIT DEPTH:** Minimum depth requirement in residential builds is 12 in.



5110 Atlantic Ave. Raleigh, NC 27616 1-800-790-1635 | AmeriGlide.com

measurement

TOTAL TRAVEL

measurement

in inches